

Terms of Use:

Unless otherwise noted, all printables at Happy Brown House are available for you to download and use in your homeschool, home environment (if you don't homeschool) or homeschool co-op. All worksheets and printables downloaded from Happy Brown House are covered under the copyright of Happy Brown House. When you choose to download any worksheets or printable items from Happy Brown House, you are agreeing to abide by these terms:

•You may download available printable items to your hard drive and then print them from your home computer. You may use them for your own homeschool students, personal home use (including home daycare), and your personal classroom.

•You may not share these with an entire homeschool co-op or group. Teachers may not share these with other classroom teachers.

•You must not remove the copyright notice and website address of Happy Brown House at the bottom of the worksheet or printable item.

•You may not alter the worksheet or printable item in any way.

•If you share my files, directly link to <u>Happy Brown House</u>. You are NOT allowed to link directly to the pdf. The link to the original post or product in my shop must be shared.

•You may not sell or profit from any worksheet or printable item from Happy Brown House in any way. For example, you may not print and sell items individually or in a kit.

•You may not host any files from Happy Brown House on your own site or any type of file sharing site such as Yahoo Groups, Dropbox, Facebook Groups, or MediaFire.

•Photographs and pictures on Happy Brown House website and all downloads are either property of this site or they are purchased stock photos. You may not use them in any capacity without specific written permission from Happy Brown House.

If you have questions about the use of any worksheets or printable items from Happy Brown House, please contact me at <u>sara@happybrownhouse.com</u>

Graphics included in in this packet include images from: <u>Prettygrafik on Etsy</u>. These images were purchased by Sara McClure and are used with permission. Copyright remains with the artist.

More printables can be found at <u>www.happybrownhouse.com</u>

Happy Brown House is in all your favorite spots! Make sure to visit:

Happy Brown House on Pinterest Happy Brown House on Facebook Happy Brown House on Twitter Happy Brown House on Google+



This Letter Tile Spelling Mat pack is designed to expose young learners to theme vocabulary words, letter matching, beginning sounds, and spelling practice. This activity was made to be used with a <u>tub of letter tiles</u>, but almost any type of letter manipulatives will work.

Each set of spelling mats includes three versions:

- 1. Vocabulary words with pictures
- 2. Beginning sounds page
- 3. Blank letter tile spaces with picture prompts

Ideas for use:

- 1. One-to-one letter matching
- 2. Fill-in-the-blank beginning sounds
- 3. Use ABC Stamps to fill in the missing letters
- 4. Laminate and use dry erase markers to write the missing letters

5. Place in the writing center for theme vocabulary cards with picture prompts for emerging readers.

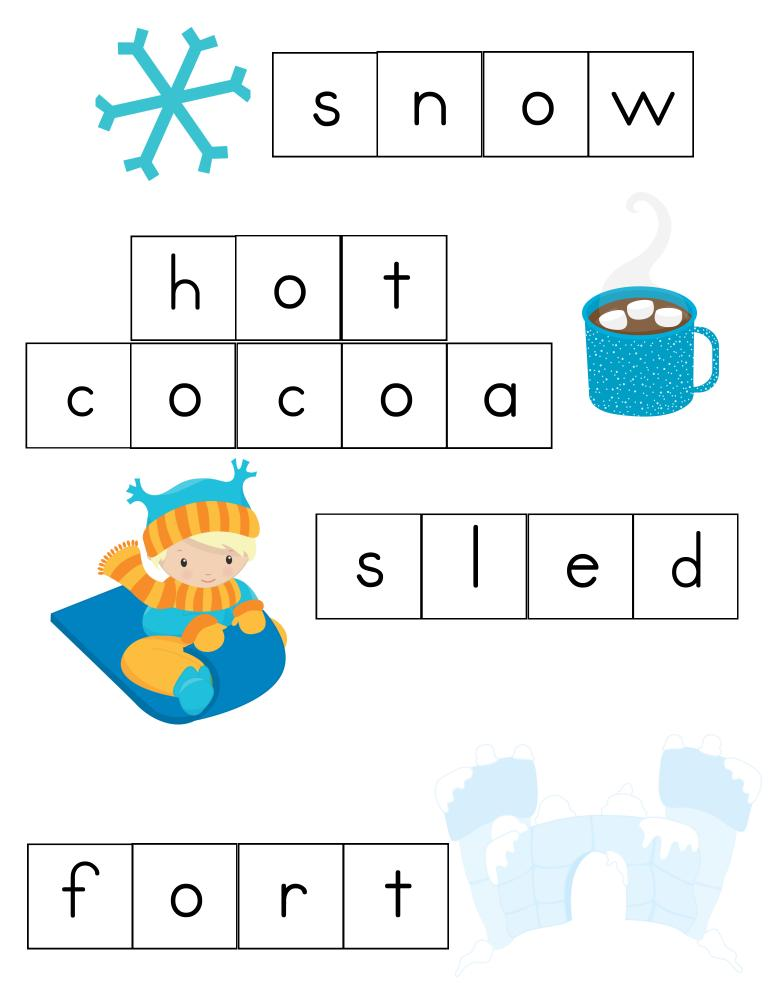
Recommended Resources:

Visit <u>this blog post</u> to see which products I recommend and use with the Letter Tile Spelling Mats in my own home!

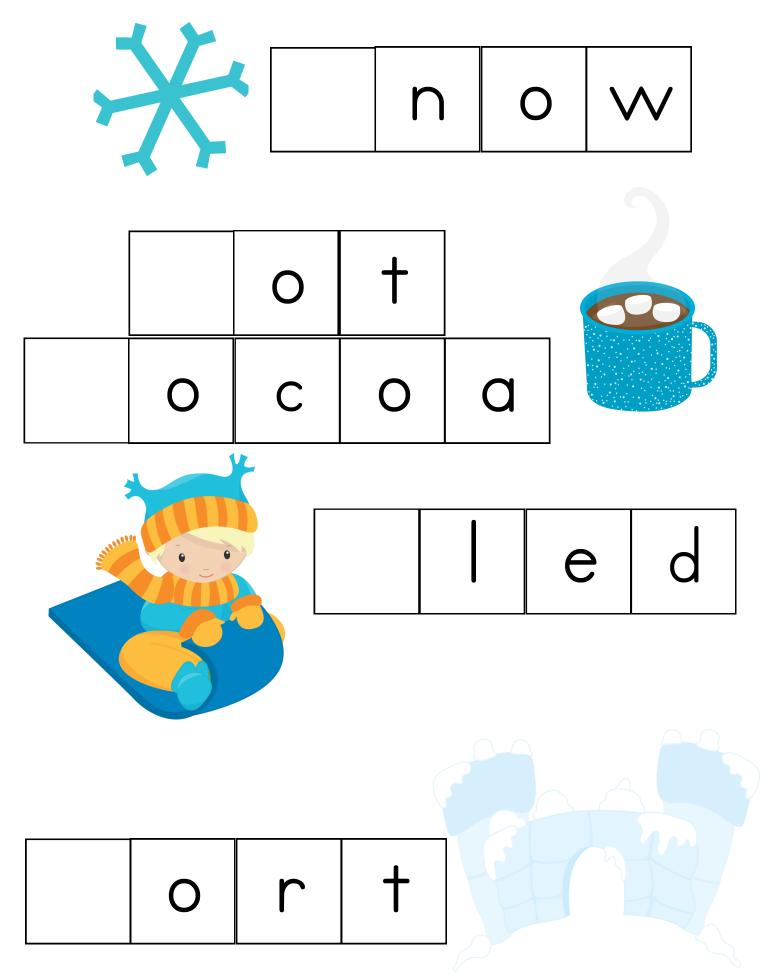
Subscriber Freebies:

<u>Subscribe</u> to Happy Brown House and receive a FREE Letter Tiles Spelling Mats pack and be alerted to new printables!



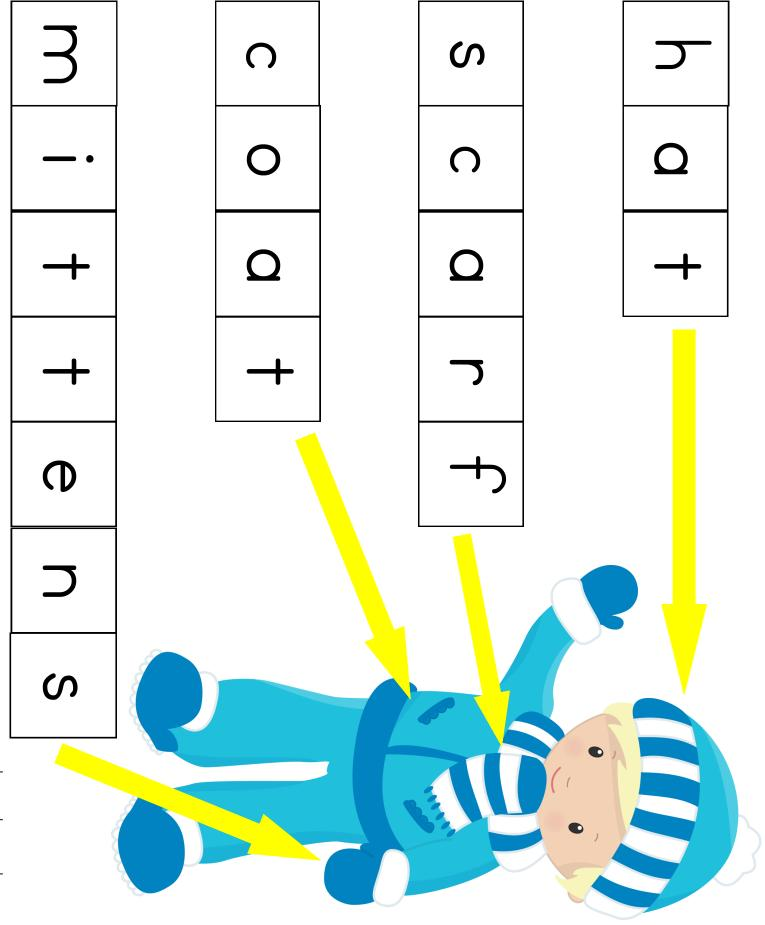


www.happybrownhouse.com



www.happybrownhouse.com

	D
www.happybrow	vnhouse.com



www.happybrownhouse.com

